

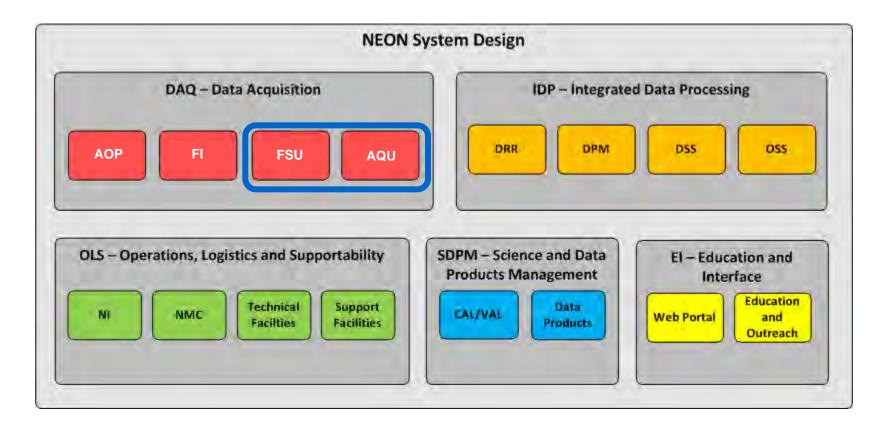
National Ecological Observatory Network

Fundamental Sentinel Unit

B. Kao/H. Powell/P. Martin/ C. Gibson/R. Gallery/K. Blevins



FSU in the NEON System






Overview

- Platform to enable science that
 - Addresses ecological processes at the continental scale
 - Facilitates extrapolation from **local measurements** to the National observatory (NOD 2008)
- Provide standardized, diverse measurements related to:
 - Invasive Species
 - Biodiversity
 - Biogeochemistry
 - Ecohydrology
 - Infectious Disease
- Not easily measured with fixed instruments
- Quantification of inter-annual trends



neen Grand Challenges → Measurement Suites

- Biodiversity/Invasive Species
- Biogeochemical Cycles
- Ecohydrology
- Climate Change
- Infectious Disease



National Research Council Press 2001 Washington DC National Research Council Press 2003 Washington DC

• Land Use

<u>neen</u> Grand Challenges \rightarrow Measurement Suites

- Biodiversity/Invasive Species
- Biogeochemical Cycles
- Ecohydrology
- Climate Change

- •Biodiversity & Invasive Species
- ≥ •Phenology
- •Population Dynamics
 - Microbial Diversity and Function
 - •Biogeochemistry & Productivity

Infectious Disease

Ecohydrology

Infectious Disease

• Land Use



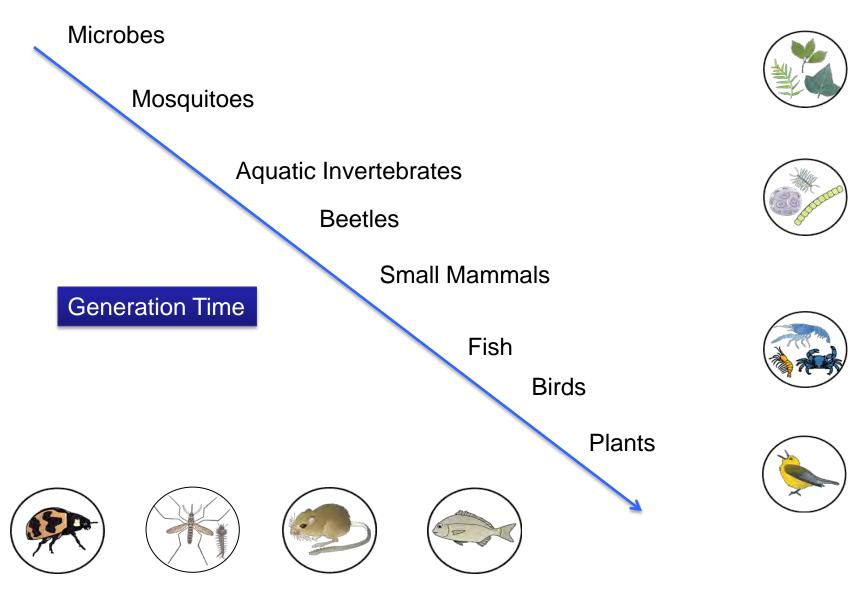
Science Requirements

	Biodiversity & Invasive species	Microbial Diversity & Function	Biogeochemistry & Productivity	Ecohydrology	Infectious Disease	Phenology	Population Dynamics	
Plants	X	Х	Х			Х	X	
Small Mammals	X		X		х		X	
Birds	X							
Ground dwelling beetles	X						X	
Mosquitoes	X				x	X	X	
Fish	X			Х			X	
Aquatic Invertebrates	X		x	x				
Algae	Х	Х	Х	Х				
Water		Х	Х	Х				
Soil		Х	X	Х				

NEON FDR

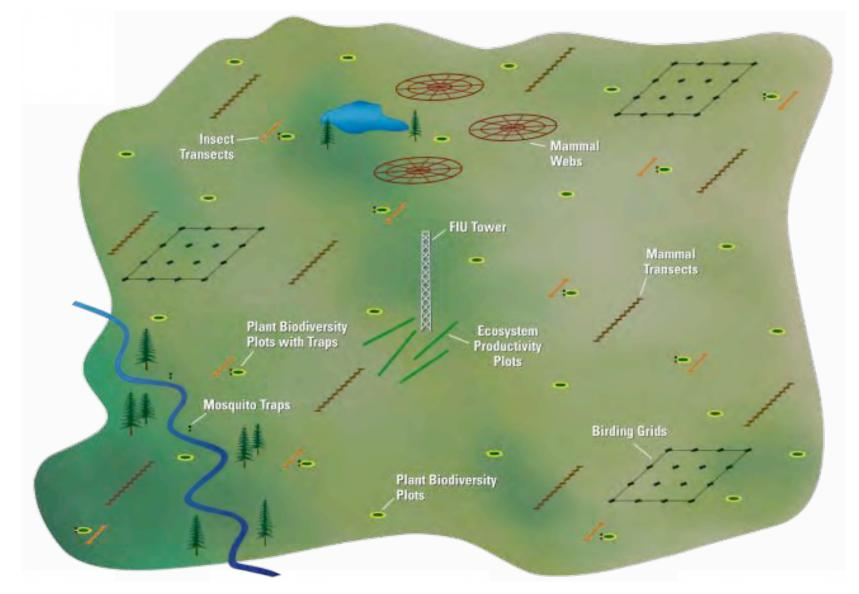
ne@n

Sentinel Organisms



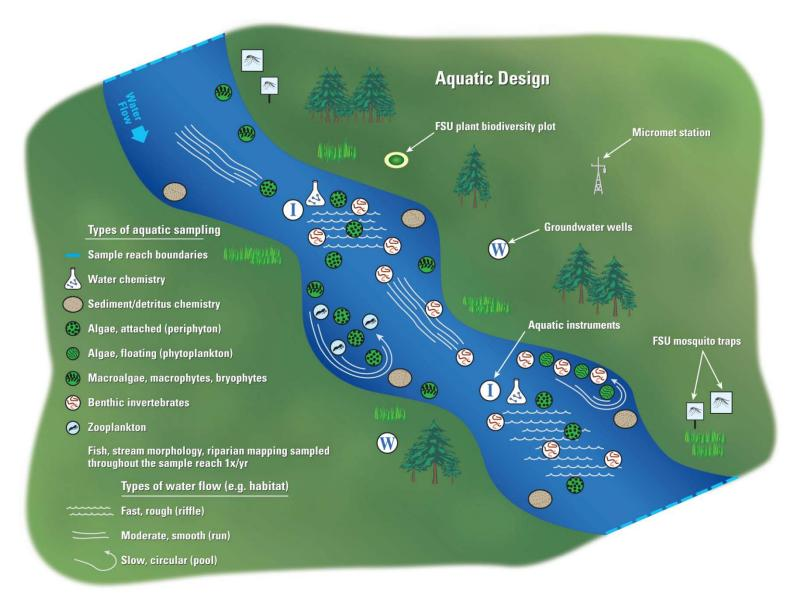


Field Design



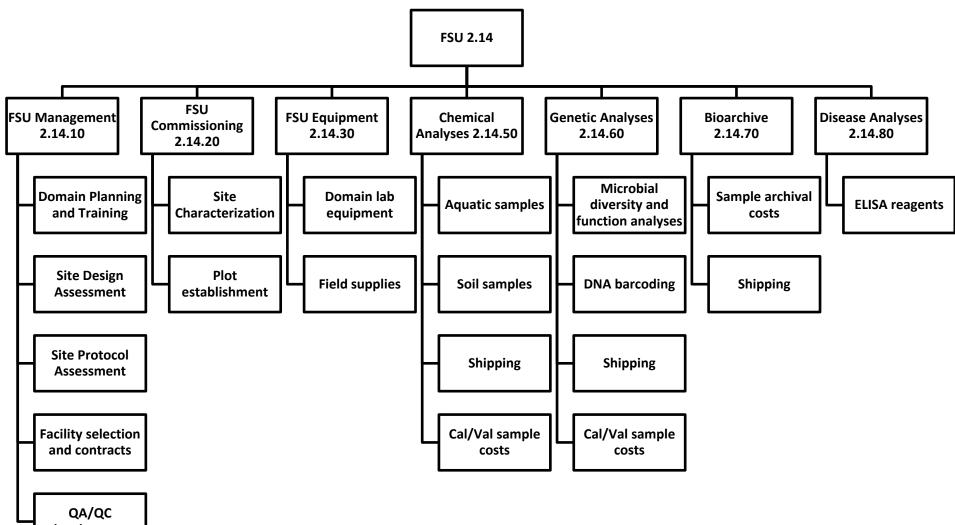


Field Design



ne@n

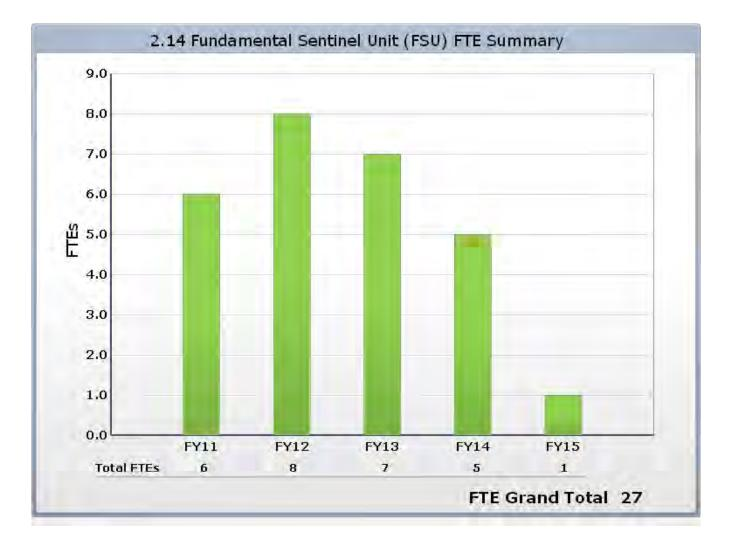
FSU WBS

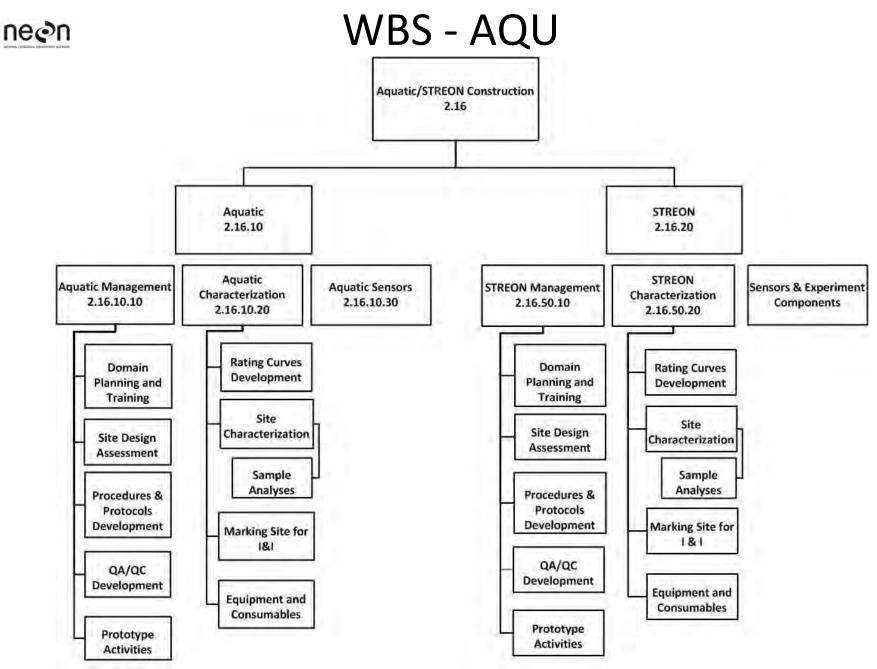


development



2.14 FSU - FTE Spread by FY



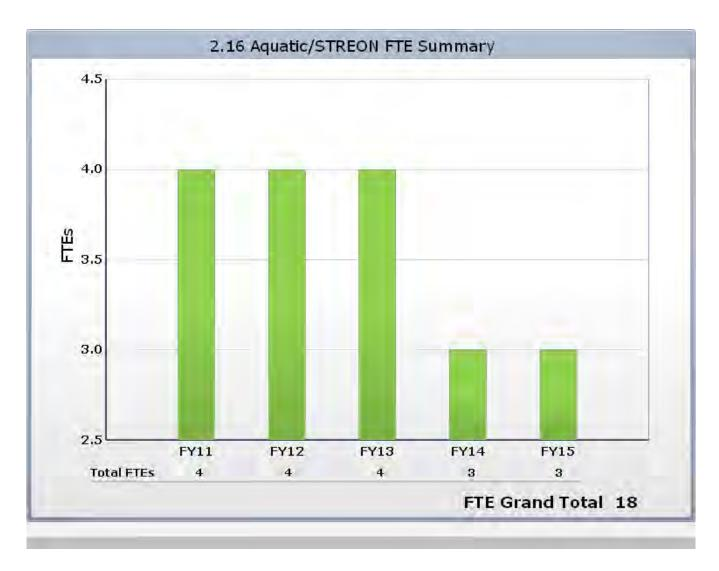


Nov 2009

NEON FDR



2.16 AQU/STR - FTE Spread by FY





Major Tasks, Milestones, Contracts and Procurements

Task	Contract or Procurement
Site Characterization	Field Crew Contracts
Domain Lab Configuration	Domain and Field Equipment
DNA Barcode Library Development	Bioarchive and Genetic Facility Contracts
Operations Analytical Facilities Identification	Analytical Facility Contracts
Development of Operations Plans	

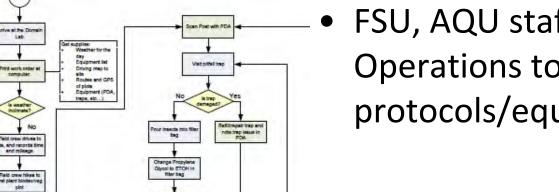


FSU Critical Operations Tasks


Operations Tasks	Description
Management	 Personnel & budget Data QA/QC Design analysis and adaptation Data products Science support
Bioarchive	Sample storageSample shipping
Sample Analyses	 Chemical Isotopic Genetic Disease
Field Operations	 Contracted field crews Field crew training Field supplies

Field Operations Management

- NEON Headquarter (HQ) and Domain staff shall manage NEON Field Operations
- Domain Director will oversee field activities
- HQ Operations group will manage Domain Director



FSU, AQU staff coordinate with
 Operations to revise
 protocols/equipment/training



ne@r

ne@n

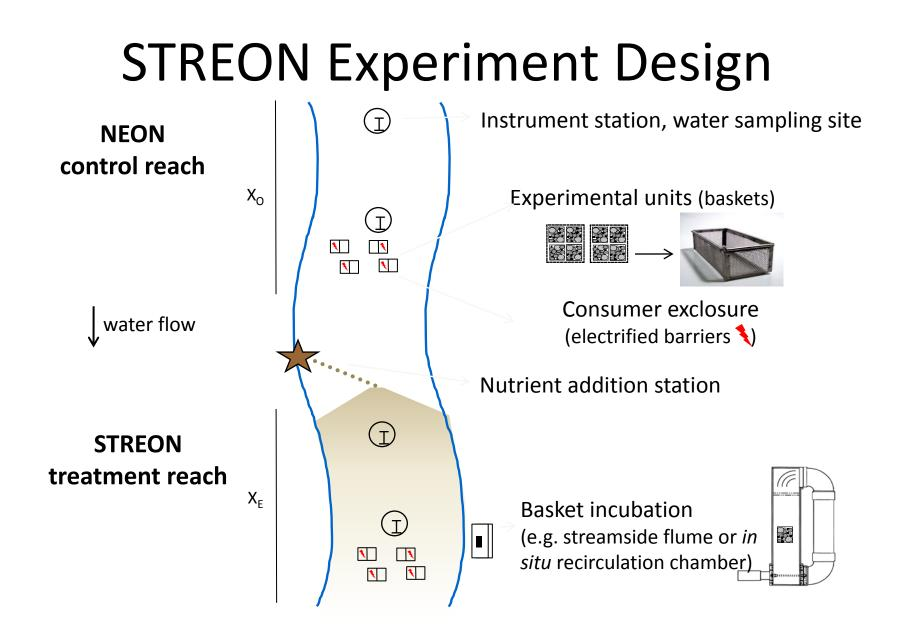
FSU PT Risk Register

Risk ID	Risk Title	Description	RRS	Risk Exposure.		currence Cost	Program Area	Status
118	Field Staff Recruiting	Difficulty recruiting qualified staff and contracted labor at field sites to perform FSU field tasks, possibly due to insufficient salaries or staff to do recruiting	2.5	High	\$	150,000	FSU	Monitor
125	PDA Development	Provided PDA device to automate data collection, sample labeling, location information, and photos does not adequately meet the needs for FSU. This would lead to longer data input by field crews and increased staff time to review data for data quality. Cost Impacts: Cost accounts for re-development of a new PDA plus additional Staff and field crew time until a sufficient PDA is delivered to FSU	2	Medium	\$	500,000	FSU	Mitigate
126	Weather Related Field Delays	Weather delays may lead to an increased number of field days or data gaps.	1.5	Medium	\$	150,000	FSU	Monitor
121	Bioarchive Contracts	Insufficient storage available at outsourced facilities, resulting in NEON needing to store samples in own facilities	1.2	Medium	Ş	300,000	FSU	Monitor
123	Isotopic Facilities Contracts	Inability to obtain appropriate contracts to outsource the FSU isotopic analyses, due to insufficient funds or lack of facilities agreeing to NEON terms	1.2	Medium	\$	150,000	FSU	Monitor
155	Domain Lab Operation	Timely completion of domain lab set up and successful operation of power, equipment, resources, resulting in either delay in transition to operations or leasing of existing lab space	1.2	Medium	\$	500,000	FSU	Monitor
156	SOP Not Followed	Standard Operating Procedures are not followed properly resulting in bad data collection, data gaps, and lost samples	1	Medium	\$	50,000	FSU	Monitor
157	Sufficient Storage	Sufficient storage is required for spare/replacement parts and samples prior to shipping.	0.9	Medium	\$	150,000	FSU	Monitor
122	Genetic Facilities Contracts	Inability to obtain appropriate contracts to outsource the FSU genetic analyses, due to insufficient funds or lack of facilities agreeing to NEON terms	0.4	Low	\$	150,000	FSU	Monitor
124	Chemical Facilities Contracts	Inability to obtain appropriate contracts to outsource the FSU chemical analyses, due to insufficient funds or lack of facilities agreeing to NEON terms	0.4	Low	\$	150,000	FSU	Monitor



AQU PT Risk Register

Risk ID	Risk Title	Description	RRS	Risk Exposure	Oc	currence Cost	Program Area	Status
151	Sufficient and experienced temporary labor	Sufficient personnel (temporary labor) with specific qualifications is required at each site to complete Aquatic/STREON tasks. In particular, fish sampling and rating curve development/verification requires prior experience. If personnel are not available in some domains, Aquatic/STREON will either have to pay travel costs for personnel to travel between domains or may have to pay a higher rate (e.g. contract a higher skilled person at a higher rate who is available).	2.5	High	\$	200,000	AQU	Monitor
138	Domain Lab Operations	The domain lab must be constructed, staffed, and stocked with equipment and consumables in order for Aquatic/STREON to operate a site. A space to store equipment and process samples is required for Aquatic/STREON site characterization, but this space can be rented.	2	Medium	\$	300,000	AQU	Monitor
140	CI is ready to accept data from site characterization	If CI is not able to accept data from site characterization, there may be a cost increase to process and QC data by HQ staff	1.5	Medium	\$	300,000	AQU	Monitor
152	Instrument Arrays not functional	The more often instruments are not working properly, the more data will be lost. Instrument down-time may result from flash flooding, drying, electrical failures, sensor fouling, accidental removal from stream or pond. Instrument down time will result in a loss of data products and ability for Aquatic/STREON to track changes in drivers of ecological change.	1.4	Medium	\$	100,000	AQU	Monitor
136	Outsource Facility Capacity	Insufficient capacity available at outsourced facilities, resulting in delay of data return to NEON	1.2	Medium	\$	800,000	AQU	Monitor
139	Permits to access sites, collect and ship samples	Permits to access sites; gather and ship chemical and biological samples are required prior to site characterization and operations. Without permits, Aquatic/STREON cannot construct or operate sites	1.2	Medium	\$	100,000	AQU	Monitor
141	Weather Related Field Delays	Weather delays may lead to an increased number of field days or data gaps	0.9	Medium	\$	300,000	AQU	Monitor
143	Experiment Disruption	Inconsistency in treatment effect (nutrient addition or continuous electrical exclosure) due to disruption	0.9	Medium	\$	200,000	AQU	Monitor
144	Nutrient Availability	Disruption of availability or shipment of nutrient stock solution to domains	0.9	Medium	\$	200,000	AQU	Monitor
137	Safety Issues	Field crews that are not properly trained in or follow field and lab safety procedures may result in personal injury, loss of equipment and data.	0.6	Low	\$	100,000	AQU	Monitor



PDR Issues and Progress

lssue

ne@n

Bioarchive policy & fees

Sample Design

Site characterization

Bioarchive closing

Sample use

 Distributed survey of costs and policy; positive response to fee structure and use policy

Progress

- Statistical analysis of sample
 size; breakdown of operations
 tasks calculations
- Soil scientist contracted to develop plan
- Added risk to risk register
- Sample Use Policy



Bioarchive Policy

- Policy, fee structure and survey sent to ~50 institutions
- Positive to fees proposed and use policy
- Development of CI database and user interface required prior to further development of sample management policy and contracts



Future Work

- Microbial Sampling Prototype: summer 2009 2010
- DNA Barcode Library Development Prototype: summer 2009 2010
- DNA Technology Prototype, Sandia National Labs: fall 2009-2010
- PDA Technology Assessment: summer 2009
- Site Characterization: spring 2010
 - Protocol development
 - Contracts for field crews, analytical labs and bioarchive



ne@n

Summary

- Main tasks during construction include
 - Site characterization
 - DNA barcode library development
 - Site Specific Designs
 - Plot Establishment
- Prior to construction, several risk mitigation activities
 - DNA barcode library prototype
 - Microbial sampling design prototype
- Preparing for construction Spring 2010:
 - Field procedures and protocols
 - Contracts
 - Existing data acquisition

Nov 2009







The National Ecological Observatory Network is a project sponsored by the National Science Foundation and managed under cooperative agreement by NEON Inc.